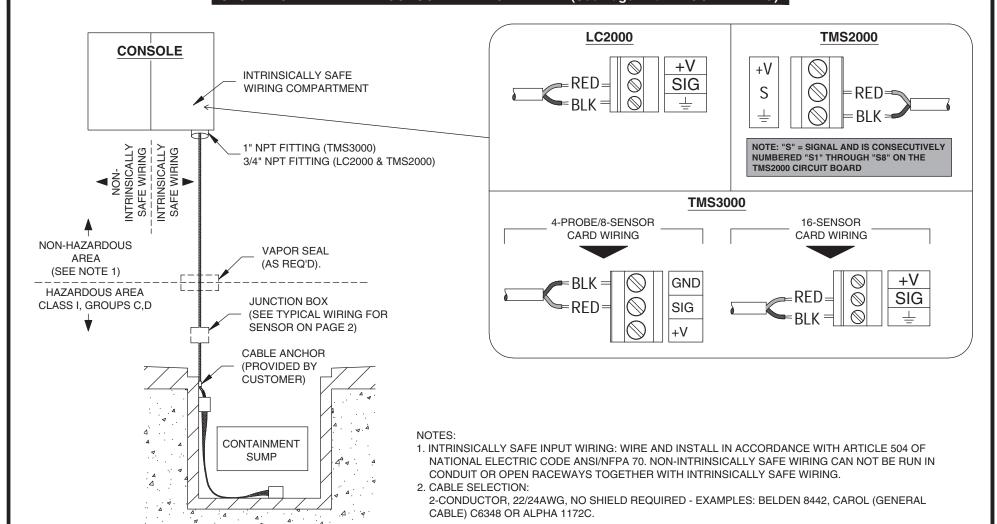
## **WIRING DRAWING - HS100-ND**

## SYSTEM OVERVIEW AND CONSOLE WIRING DETAIL - (See Page 2 for PROGRAMMING)

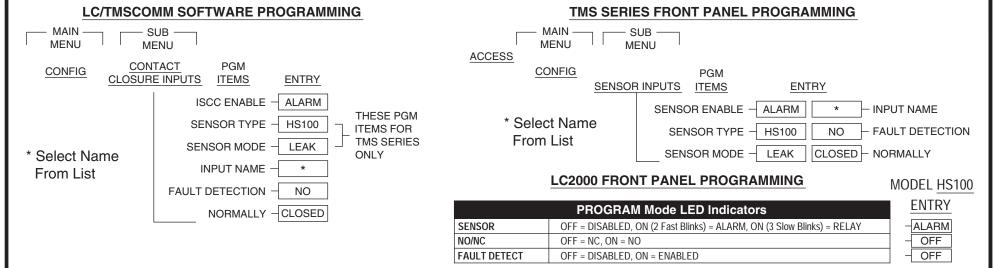


Questions? Contact Technical Support at (800) 209-7858

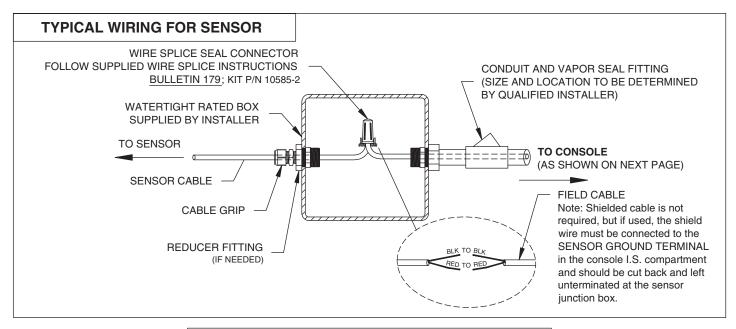


## **WIRING DRAWING - HS100-ND**

## PROGRAMMING AND JUNCTION BOX WIRING DETAIL - (See Page 1 for CONSOLE WIRING)



**ADDITIONAL PROGRAMMING FOR LC2000 ONLY:** Set the corresponding sensor DIP switch to "OPEN". This can be accomplished either from the front panel or via the software with assistance from PNEUMERCATOR technical support. The DIP switch is located inside the console behind the front door towards the top. Applies to both front panel and software programming



Questions? Contact Technical Support at (800) 209-7858

50390 Rev. C (06/22/09) Page 2 of 2